

for Opel Combo Life XL Peugeot Rifter L2 Citroën Berlingo L2



- multifunctional wheelchair accessible vehicle
- 1 wheelchair user / up to 7 passengers
- ◆ Built-in quickly WAV-kit



### BIACTIVE FOR OPEL COMBO LIFE XL, PEUGEOT RIFTER L2, CITROËN BERLINGO L2





#### **Heavy duty quality**

In and out, all day long? In that case, quality is essential. The wheelchair ramp has been endurance tested with 400 kg load 30,000 times and the latching mechanism a staggering 90,000 times. This is one of the reasons the L2 is perfectly suited to professional use.



#### Flexible seating configuration

For the second row you can order three individual seats or a bench with 60/40 split, straight from the factory. These original seats remain usable after conversion, even when transporting a wheelchair passenger. A pair of folding seats can be added in the third row as an option, bringing the total number of passengers to seven or, alternatively, five seated and one wheelchair passenger.



#### Extra big wheelchair space

In the case of a special, extra-large wheelchair, the second row of seats can be pushed forward by up to 8 cm thanks to a rail that is also part of the B-Active conversion kit. Of course, in that specific case, two of the second row seats cannot be used, only one.



#### **Custom suspension set**

A unique feature of this kit is the suspension set specially developed by VB, which ensures perfect handling under all circumstances and a comfortable ride. This suspension set is included with de B-Active kit.



#### Create a bigger world

You broaden the wheelchair passenger's horizons, both in terms of the vast interior space and the new possibilities the B-Active opens. This is what makes this extended version so popular as a wheelchair accessible vehicle. Access is very easy thanks to the wheelchair ramp, which is at a low angle of 11 degrees.



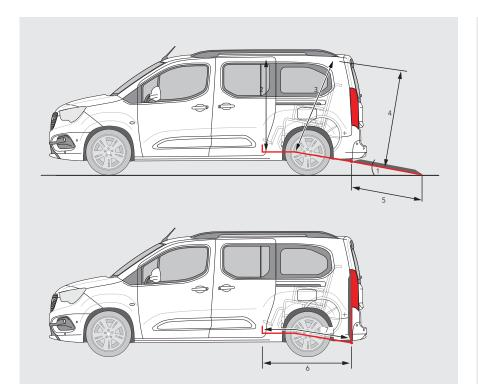
#### Wheelchair ramp options

You can opt for an extra light version of the wheelchair ramp, and its operates even easier with an optional gas spring. In terms of the wheelchair ramp layout, there are two options, one of which can be folded back for a better view to the rear (folding tip), and one that can be folded inwards in its entirely for more luggage space when no wheelchair passenger is present (taxi ramp).

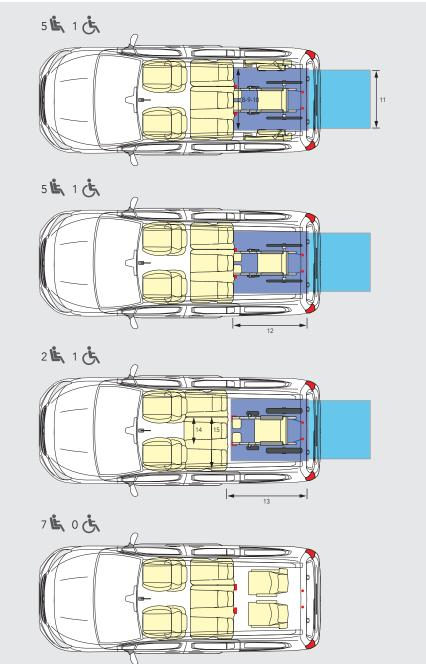


## **BIACTIVE** FOR OPEL COMBO LIFE XL, PEUGEOT RIFTER L2, CITROËN BERLINGO L2





Nr.	Description	Sizes (+/- cm)
01	Slope of ramp	11°
02	Interior height	134
03	Interior height (headroom) wheelchair passenger	144
04	Entry height	142
05	Lenght wheelchair ramp	150
06	Length lowered floor – horizontal	159
07	Length lowered floor	161
80	Width lowered floor, steel – steel	82
09	Width lowered floor, with basic or vinyl interior	81
10	Width lowered floor, with LED lighting left or right	82
11	Width wheelchair ramp	78
12	Length after 2 <sup>nd</sup> row – seats in normal postion	134
13	Length after 2 <sup>nd</sup> row – seats pushed forward	142
14	Width between left en right seat	45
15	Width between right seat and side	63.5



# Configuration options

The B|style WAV kit provides lots of interior space for all passengers.
There are many configurations to choose from.



## **B|ACTIVE** FOR OPEL COMBO LIFE XL, PEUGEOT RIFTER L2, CITROËN BERLINGO L2

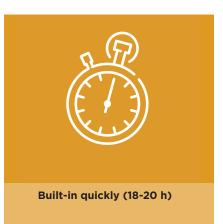


+31 418 638200 info@b-style.eu

Take a look at our

**B-style** 

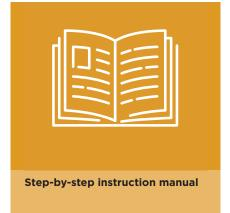


















STANDARDS COMMITTEE MEMBER







